

22-23 Climate Survey for Parents/Guardians

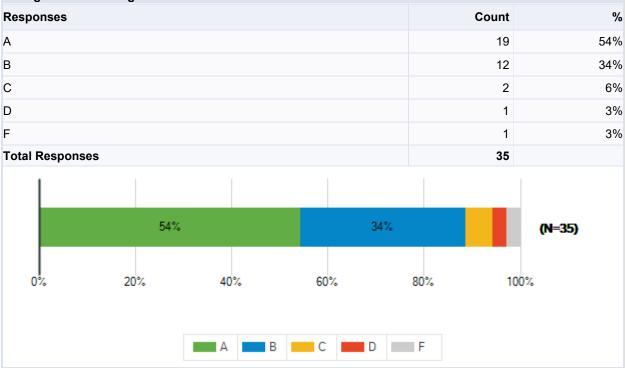
Survey Results

Arredondo Elementary

Lamar Consolidated ISD February 1 - 22, 2023



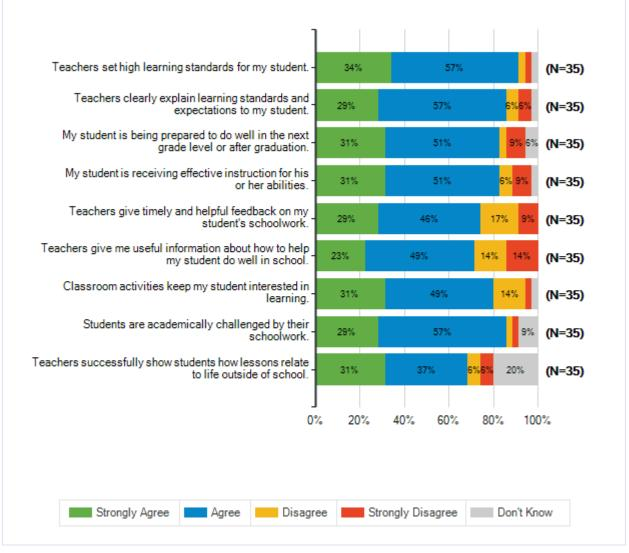
Students receive grades of A, B, C, D or F to report the quality of their work. What grade would you give the overall quality of the education at your student's school? On this scale, A represents outstanding, C is average and F is failing.



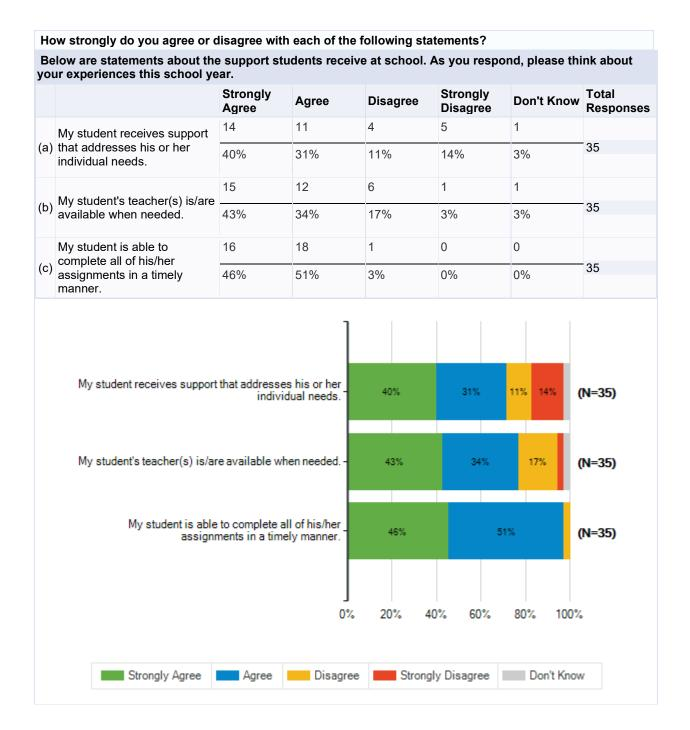
How strongly do you agree or disagree with each of the following statements?

Below are statements about the quality of education your student receives at this school. As you respond, please think about your experiences this school year.

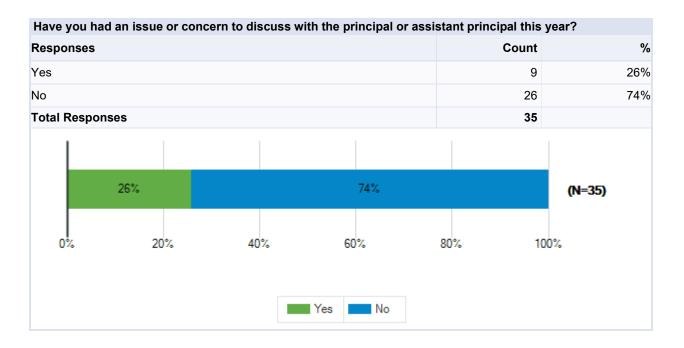
		Strongly Agree	Agree	Disagree	Strongly Disagree	Don't Know	Total Responses
	Teachers set high learning	12	20	1	1	1	
(a)	standards for my student.	34%	57%	3%	3%	3%	35
	Teachers clearly explain	10	20	2	2	1	
(b)	learning standards and expectations to my student.	29%	57%	6%	6%	3%	35
	My student is being prepared	11	18	1	3	2	
(c)	to do well in the next grade level or after graduation.	31%	51%	3%	9%	6%	35
	My student is receiving	11	18	2	3	1	
(d)	effective instruction for his or her abilities.	31%	51%	6%	9%	3%	35
	Teachers give timely and	10	16	6	3	0	
(e)	helpful feedback on my student's schoolwork.	29%	46%	17%	9%	0%	35
	Teachers give me useful	8	17	5	5	0	
(f)	information about how to help my student do well in school.	23%	49%	14%	14%	0%	35
		11	17	5	1	1	
(g)	Classroom activities keep my student interested in learning.	31%	49%	14%	3%	3%	35
	Students are academically	10	20	1	1	3	
(h)	challenged by their schoolwork.	29%	57%	3%	3%	9%	35
	Teachers successfully show	11	13	2	2	7	
(i)	students how lessons relate to life outside of school.	31%	37%	6%	6%	20%	35



Ho	w strongly do you agree or d	lisagree with	n each of the	e following st	atements?		
	low are statements about the ir experiences this school ye		udents rece	ive at school.	As you resp	ond, please thi	nk about
		Strongly Agree	Agree	Disagree	Strongly Disagree	Don't Know	Total Responses
	There is a teacher, counselor, or other staff member to	16	7	1	4	7	
(a)	whom my student can go to for help with a school problem.	46%	20%	3%	11%	20%	35
	There is a teacher, counselor, or other staff member to	15	8	1	3	8	
b)	whom my student can go to for help with a personal problem.	43%	23%	3%	9%	23%	35
	Students receive the support they need to prepare for the	11	14	4	2	4	
(c)	next grade level/life after high school.	31%	40%	11%	6%	11%	35
	This school offers students a	8	14	3	6	4	
d)	variety of extracurricular activities.	23%	40%	9%	17%	11%	35
	There is a teacher, counsel to whom my student can go There is a teacher, counsel	to for help wi	ith a school - problem.	46%	20%	11% 20% (N=35)
	to whom my student can go to	o for help with	a personal - problem.	43%	23%	9% 23% (N=35)
	Students receive the suppor the next grade le	t they need to vel/life after h	prepare for igh school.	31%	40%	<mark>11% 6%</mark> 11% (N=35)
	This school o	ffers students extracurricula		23%	40% 99	6 17% 11% (N=35)
			0%	s 20% 4	40% 60%	80% 100%	
	Strongly Agree	Agree	Disagre		gly Disagree	Don't Know	



		Strongly Agree	Agree	Disagree	Strongly Disagree	Don't Know	Total Responses
	The principal and assistant	12	18	3	0	2	
a)	principal(s) make decisions that are in the best interests of all students.	34%	51%	9%	0%	6%	35
	The principal and assistant principal(s) clearly	11	16	4	0	4	0.5
b)	communicate the school's goals for the upcoming school year.	31%	46%	11%	0%	11%	35
	The principal and assistant principal(s) are visible on	14	16	1	0	4	
(c)	campus throughout the school day.	40%	46%	3%	0%	11%	35
	The principal and assistant	14	18	0	0	3	
d)	principal(s) are visible at school events.	40%	51%	0%	0%	9%	35
	decisions that are			34%	51%	<mark>9%</mark> 6% (N=35)
		in the best in	terests of all - students.	34%	51%	<mark>9%</mark> 6% (N=35)
	The principal and ass communicate the school	's goals for th	ne upcoming - school year.	31%	46%	11% 11%	N=35)
	The principal and assista on campus th	ant principal (s roughout the	s) are visible school day.	40%	46%	11% (N=35)
	The principal and assista	antprincipal(s at sc	s) are visible hool events.	40%	51%	9% (N=35)
			_				

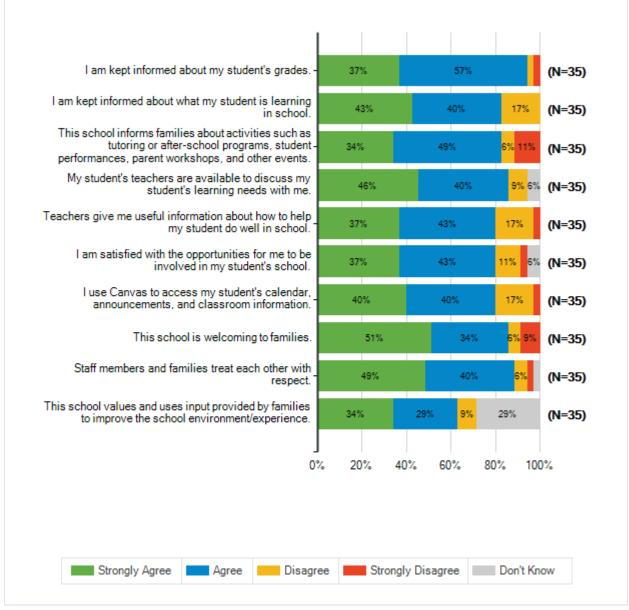


		Strongly Agree	Agree	Disagree	Strongly Disagree	Don't Know	Total Responses
	ha ar cha waa ayailahla ta	3	4	1	1	0	
(a)	he or she was available to talk to you.	33%	44%	11%	11%	0%	9
	he or she was courteous	3	5	0	0	1	
(b)	and listened to your concerns.	33%	56%	0%	0%	11%	9
	he or she responded to	3	5	1	0	0	
(c)	your concerns in a professional manner.	33%	56%	11%	0%	0%	9
	he or she resolved your	3	3	1	1	1	
(d)	concerns.	33%	33%	11%	11%	11%	9
	he of she wa	as available ii	o talk to you	33%	44%	11% 11% (N=9)
	he or she wa	as available to	otalk to vou	33%	44%	11% 11%	N=9)
	he or she was court	teous and liste	ened to your _ concerns.	33%	56%	11% (N=9)
	he or she respon	professio	oncerns in a onal manner.	33%	56%	11% (N=9)
	he or sh	e resolved yo	ur concerns	33%	33% 1	<mark>1% 11%</mark> 11% (N=9)
] 0%	20%	40% 60%	80% 100%	

How strongly do you agree or disagree with each of the following statements?

Below are statements about the relationship between you and your student's school. As you respond, please think about your experiences this school year.

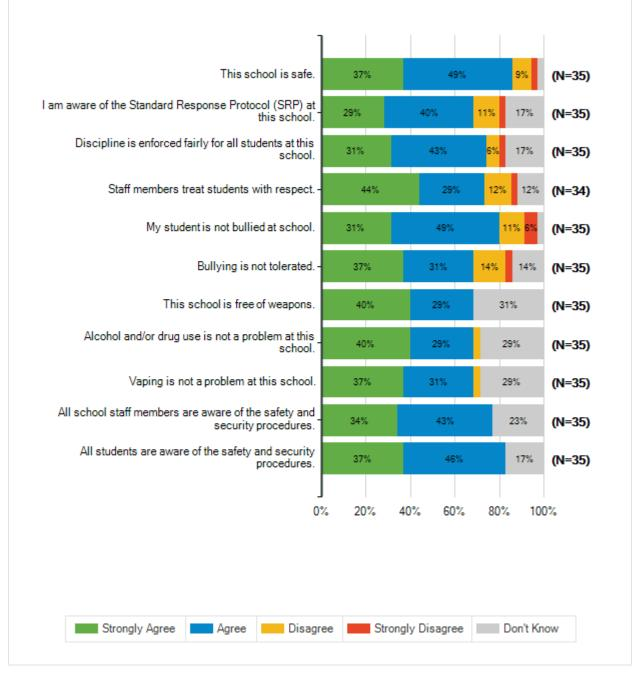
		Strongly Agree	Agree	Disagree	Strongly Disagree	Don't Know	Total Responses
	I am kept informed about my	13	20	1	1	0	
(a)	student's grades.	37%	57%	3%	3%	0%	35
	I am kept informed about	15	14	6	0	0	
(b)	what my student is learning in school.	43%	40%	17%	0%	0%	35
	This school informs families about activities such as tutoring or after-school	12	17	2	4	0	
(c)	programs, student performances, parent workshops, and other events.	34%	49%	6%	11%	0%	35
	My student's teachers are	16	14	3	0	2	
(d)	available to discuss my student's learning needs with me.	46%	40%	9%	0%	6%	35
	Teachers give me useful	13	15	6	1	0	
(e)	information about how to help my student do well in school.	37%	43%	17%	3%	0%	35
	I am satisfied with the	13	15	4	1	2	
(f)	opportunities for me to be involved in my student's school.	37%	43%	11%	3%	6%	35
	I use Canvas to access my	14	14	6	1	0	
(g)	student's calendar, announcements, and classroom information.	40%	40%	17%	3%	0%	35
	This school is welcoming to	18	12	2	3	0	
(h)	This school is welcoming to families.	51%	34%	6%	9%	0%	35
	ou 11	17	14	2	1	1	
(i)	Staff members and families treat each other with respect.	49%	40%	6%	3%	3%	35
	This school values and uses input provided by families to	12	10	3	0	10	
(j)	improve the school environment/experience.	34%	29%	9%	0%	29%	35



How strongly do you agree or disagree with each of the following statements?

Below are statements related to safety and behavior. As you respond, please think about your experiences this school year.

		Strongly Agree	Agree	Disagree	Strongly Disagree	Don't Know	Total Responses
		13	17	3	1	1	
(a)	This school is safe.	37%	49%	9%	3%	3%	35
	I am aware of the Standard	10	14	4	1	6	
b)	Response Protocol (SRP) at this school.	29%	40%	11%	3%	17%	35
		11	15	2	1	6	
(c)	Discipline is enforced fairly for all students at this school.	31%	43%	6%	3%	17%	35
	Staff members treat students	15	10	4	1	4	
d)	with respect.	44%	29%	12%	3%	12%	34
	My student is not bullish at	11	17	4	2	1	
e)	My student is not bullied at school.	31%	49%	11%	6%	3%	35
		13	11	5	1	5	
(f)	Bullying is not tolerated.	37%	31%	14%	3%	14%	35
	This school is free of	14	10	0	0	11	
(g)	weapons.	40%	29%	0%	0%	31%	35
	Alashal and/or drug use is not	14	10	1	0	10	
(h)	Alcohol and/or drug use is not a problem at this school.	40%	29%	3%	0%	29%	35
	Vaping is not a problem at	13	11	1	0	10	
(i)	this school.	37%	31%	3%	0%	29%	35
	All school staff members are	12	15	0	0	8	
(j)	aware of the safety and security procedures.	34%	43%	0%	0%	23%	35
	All students are aware of the	13	16	0	0	6	
(k)	safety and security procedures.	37%	46%	0%	0%	17%	35



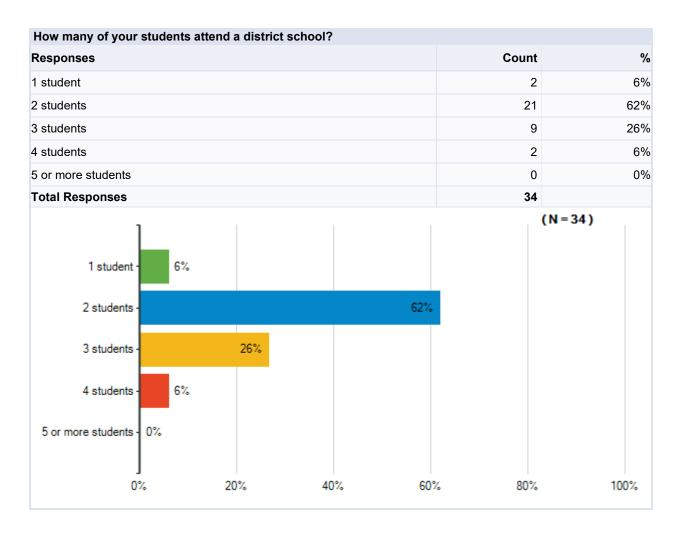
		Strongly Agree	Agree	Disagree	Strongly Disagree	Don't Know	Total Response
		18	13	2	0	2	
a)	My student's school is clean.	51%	37%	6%	0%	6%	35
	My atudant has the resources	17	13	2	1	1	
b)	My student has the resources needed for classes.	50%	38%	6%	3%	3%	34
	My student's school is well- maintained, with working air	20	12	1	0	2	
c)	conditioning and heat, adequate lighting, and well- kept grounds.	57%	34%	3%	0%	6%	35
						⁷⁶ 0 760 76 (N=35)
	My	student's sch	ool is clean	51%	37	% <mark>6%</mark> 6% (
							N=35)
	My student has the resou	irces needed	for classes	50%	38'		N=35) N=34)
	My student has the resou My student's school is well- air conditioning and he	-maintained, v at, adequate	with working		38	% 6% (
	My student's school is well-	-maintained, v at, adequate	with working lighting, and -	50%	38	% 6% (N=34)

Culture and ClimateThinking about Arredondo Elementary , how strongly do you agree or disagree with each of the following statements?

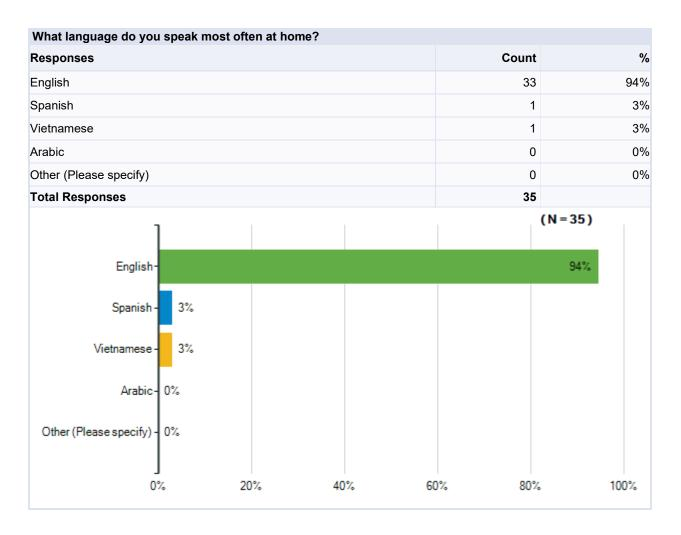
Culture and ClimateThinking about Arredondo Elementary , how strongly do you agree or disagree with each of the following statements?

		Strongly Agree	Agree	Disagree	Strongly Disagree	Don't Know	Total Responses
	School leaders and staff at my student's school are	19	11	2	1	2	
(a)	welcoming to families of all cultures.	54%	31%	6%	3%	6%	35
	School leaders and staff at my student's school are	18	11	2	1	3	
(b)	welcoming to families of all economic backgrounds.	51%	31%	6%	3%	9%	35
	School leaders and staff at my student's school are	19	10	2	2	2	
(c)	welcoming to families of all races/ethnicities.	54%	29%	6%	6%	6%	35
	School leaders and staff at my student's school are	18	10	2	2	3	
(d)	welcoming to families of all religions.	51%	29%	6%	6%	9%	35
	School leaders and staff at my student's school are	17	11	2	0	5	
(e)	welcoming to families who speak languages other than English.	49%	31%	6%	0%	14%	35
	School leaders and staff a welcoming	at my student's) to families of a	school are _ Il cultures.	54%	319	6 <mark>6%</mark> 6% (N=35)
	School leaders and staff a welcoming School leaders and staff a	to families of a	Il cultures.	54%	311	6 <mark>6% </mark> 6% (N=35)
	welcoming to families of a	II economic bao	ckgrounds. ⁻	51%	31%	6% 9% (N=35)
	School leaders and staff a welcoming to famili			54%	29%	6% <mark>6%</mark> 6% (N=35)
	School leaders and staff a welcoming	at my student's to families of al	school are I religions.	51%	29%	<mark>6%6%</mark> 9% (N=35)
	School leaders and staff a welcoming to families who sp			49%	31%	<mark>6%</mark> 14% (N=35)
			J		0.00	00% 100%	
			0%	20% 4	0% 60%	80% 100%	•

1	3%
1	
	3%
5	149
2	69
3	99
7	20%
16	469
0	09
0	09
0	09
0	00
	00
	00
	00
(N = 3	15)
	3 7 16 0 0 0 0 0 0 0 0 35



 Does vour stud	ent receive any of the following services	at this so	chool?		
Does your stud	ent receive any of the following services	at this st	Yes	No	Total Response
			6	28	
(a) Special Educ	ation		18%	82%	34
			5	29	
b) English Lang	uage Learner		15%	85%	34
			6	28	
(c) Gifted Educa	tion		18%	82%	34
			5	30	
d) Disability Acc	commodations (504 Plan)		14%	86%	35
	Special Education-	10 /6	6276		(N=34)
	Special Education-	18%	82%		(N=34)
	English Language Learner - 1	5%	85%		(N=34)
	Gifted Education -	18%	82%		(N=34)
	Disability Accommodations (504 Plan) - 1	4%	86%		(N=35)
					(1-33)
	0%	20%	40% 60%	80% 1	00%
	Yes	No			



Responses				Count	%
Mail				10	29%
Email				32	94%
Telephone				16	47%
Website				4	12%
Notices brought home by student				14	41%
In-person meetings				12	35%
Other (Please specify)				0	0%
Total Unique Responses				34	
Total Responses				88	
Mail -	29%			(N = 34	+)
Email -				94	4%
Telephone -		47%			
Website - 12	2%				
Notices brought home by student-		41%			
In-person meetings -	3	35%			
Other (Please specify) - 0%					
0%	20%	40%	60%	80%	100%

Note: Multiple answers per participant possible. Percentages added may exceed 100 since a participant may select more than one answer for this question.

Responses			Count		%
Email			25		71%
District All-Call system (Skylert)			0		0%
District website			3		9%
Facebook			2		6%
Twitter			0		0%
Notice brought home by student			4		11%
From another parent			1		3%
From a District employee			0		0%
Local news media (TV, radio, newspaper, website)		0		0%
Other (Please specify)			0		0%
Total Responses			35		
	1		((N=35)	
Email	-		71%		
District All-Call system (Skylert)			71%		
District All-Call system (Skylert)	- 0%		71%		
	- 0% - <mark>9%</mark>		71%		
District All-Call system (Skylent) District website	- 0% - <mark>9%</mark> - 6%		71%		
District All-Call system (Skylen) District website Facebook	- 0% - <mark>9%</mark> - 6% - 0%		71%		
District All-Call system (Skylen) District website Facebook Twitter	- 0% - <mark>9%</mark> - 6% - 0%		71%		
District All-Call system (Skylent) District website Facebook Twitter Notice brought home by student	- 0% - 9% - 6% - 0% - 11% - 3%		71%		
District All-Call system (Skylen) District website Facebook Twitter Notice brought home by student From another parent	- 0% - 9% - 0% - 0% - 11% - 3% - 0%		71%		
District All-Call system (Skylen) District website Facebook Twitter Notice brought home by student From another parent From a District employee	- 0% - 9% - 0% - 0% - 11% - 3% - 0% - 0%		71%		
District All-Call system (Skylert) District website Facebook Twitter Notice brought home by student From another parent From a District employee Local news media (TV, radio, newspaper, website)	- 0% - 9% - 0% - 0% - 11% - 3% - 0% - 0%		71%		